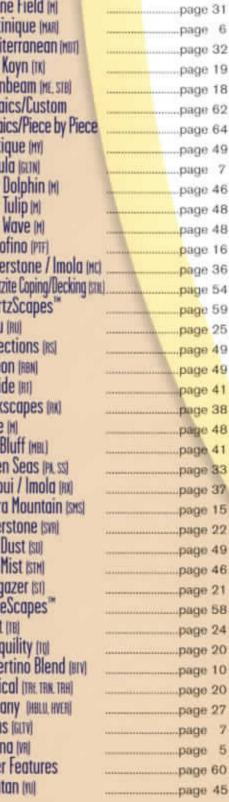


 1"x1", 2"x 2" Unglazed (IM) 	page 30	Marine Field M
• 2"x 2" Tiles (bi, HM) .		Martinique (MAR)
• 6"x 6" Solids (K.M) .	page 47	Mediterranean (MUT)
	page 61	 Mini Koyn (IX)
	page 42	Moonbeam (ME, STB)
	page 52	 Mosaics/Custom
• Avalon (AVA)		 Mosaics/Piece by Piece
Aztec (M)	page 12	Mystique (m)
	page 66	Nebula (stri)
Beadcrete	page 59	 New Dolphin (#)
• Bellagio (BEI) .		 New Tulip (n)
	page 17	 New Wave (r)
	page 40	Portofino (PIF)
	page 51	 Powerstone / Imola (m)
	page 29	 Quartzite Coping/Decking Ist
• Carrera (cua)	page 39	• QuartzScapes'"
	page 21	• Raku (RU)
• Catania (cu)	page 50	Reflections (RS)
Constellation,Yosemite (a)	page 49	Ribbon (REN)
	page 44	Riptide (HI)
• Del Mar (um)	page 43	 Rockscopes (nk)
Desert Rose (M)	page 35	• Rope M
Discovery (0s)	page 29	• Sea Bluff (Mai.)
Discovery Accent (IIAS)	page 29	Seven Seas (M. ss)
	page 28	• Shabui / Imola (AX)
Durango Stone	page 4	Sierra Mountain (sws)
Espana (ESP)	page 11	Silverstone (sm)
Europe (tu)	page 16	Star Dust (su)
Ferrara / Imola (FRP)	page 14	Star Mist (stm)
Gothicstone	page 56	Stargazer (SI)
	page 18	StoneScapes [™]
Illing Inun Sugard	page 31	Tibet (18)
		Iranquility (10) Transition Pland (10)
Iberia	page 9	Travertino Blend (HIV)
		Iropical (TRE TRN. TRH)
India Imola (##) Island Breeze (#, #F)	page 34	IUSCONY (HILL), HVER(VODUCE (KVER)
Kaleidoscope (ki)	page 8	 Venus (atv) Verona (va)
In Consider And	page 33	Water Features
- Lodgor Stong imeri	page 42	Yucatan (n)
and the second second second	page 57	
- ruciuliu Itij	page 43	



Seeing is believing!

Take the guesswork out of selecting tile and see how your tile, stone, decking or BBQ will look installed!

With our virtual pools you can view every single file and color we carry on interactive CD, on the web at www.nptgonline.com. or in any of our showrooms.

Durango

Durango

Durango

Seeing is definitely believing,

and you can now see how a pool will look in any style and color, instead of just using your imagination and a few tile samples. Just take the plunge and view as many virtual pools as you like, as often as you like - at your own pace.

Point, click and preview. It's a quick, easy and accurate way to select tile.

rahan

Graham

Graham

Shabui

and Post Tite and Source, Post Encoders and ROO Kines

Welcome

PODL TILE & STORE PODL FINISHES BOQ ISLANDS

Shabui

Shabui

.0

all 🗿 🏠 🗑 http://www.https://

Call us!

Please contact any of our offices for a copy of our interactive CD!

POOL TILE and STONE www.nptgonline.com 888-411-TILE 3

Durango Stone Travertine Stone, Coping & Pavers

Deck/coping stone shown in photo above is Durango Viejo Tumblod



Deck stone shown in photo above is Durany. Viejo Tumbled. Deckl coping shown at left is Noche Tumbled and Viejo Tumbled.

Tip: the Durango line is available in a

number of trims and coping for finishing your decking/pool area: COPING (SBN or Square Edge): 4x12, 12x12, 12x24 TRIM PIECE: 3x6 Vieja & Noche FLODRING: 6x6, 8x8, 12x12, 16x16



Noche Honed Coping and pavers



Noche Tumbled Coping and pavers



Dorado Honed Coping and pavers



Dorado Tumbled Coping and pavers



Viejo Honed Coping and pavers



Viejo Tumbled Coping and pavers

Verond



Tile shown in photo above is VR679 Borba Turquoise. Shown at left is VR680 Boticas Green.



VR679 Borba Turquoise



VR680 Boticas Green




VR681 Tondela Blue



VR682 Tavora Tan


Tip: the Verona tile is available in 3" x 12" bullnose tile to give a rounded, finished appearance.




Martinique 2"x 2", Border MAR: 1 phL = 1.05 80. R. MARE 1 phL = 1.05 80. R. MARE 1 phL = 1.05 80. R.



Tiles shown in photo above is Martinique MAR95 Caribbean Blue




Ocean Blue



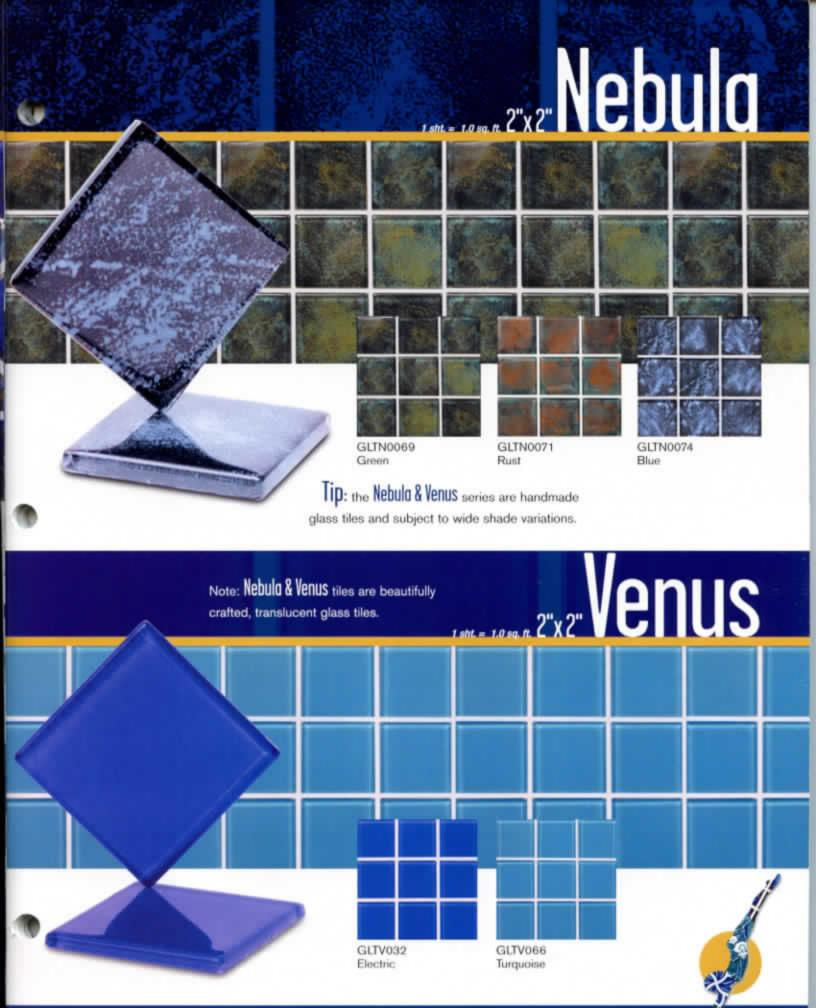
MARF233 Ocean Blue 2" x 2"



MAR95 Caribbean Blue



MARF295 Caribbean Blue 2" x 2"



To see how any of our tiles look installed, dive into our web site: www.nptgonline.com Nate: The shade of tiles or stone may vary within any given color – an inherent quality that enhances their beauty. Visually check the actual shade before installation



above are

Island Erecze IBF32 Electric Blue and IB32 Electric Blue Deco IBF629 Caribbean Blue 6x6



IBF29 Caribbean Blue 3x3



IB29 Caribbean Blue Deco

IBF632 Electric Blue 6x6



IBF32 Electric Blue 3x3



IB32 Electric Blue Deco

IBF690 Marine Green 6x6




IBF90 Marine Green 3x3



1B90 Marine Green Deco

IBF695 Royal Blue 6x6





IBF95 Royal Blue 3x3



IB95 Royal Blue Deco


beria **Z**"



Tile shown in photo above is Iberia La Mancha



Cadiz



La Mancha



Santiago



Tile shown in photo above is Travertino BIV PATTERN Mosaic Blend

Tip: when installing Travertino Blend tiles

on surfaces that meet at outside right angles, you can select from quarter round and surface bullnose tiles to give you a rounded, finished appearance. Note: this tile is subject to wide shade variations.



BTV-1BLEND 1x1 Blend



BTV-DECO Deco Blend



BTV-3BLEND 3x3 Blend



BTV-PATTERN Mosaic Blend

6"x 6": 4 рев. = 1.0 кg. п. колтина, 2" x 2, 6" x 6" Espana



Tile shown in photo above is Espana ESP-BLUE



ESP-BLUE Blue



Blue



ESP-COTTO Cotto



Cotto



ESP-TURO Turquoise



ESP-TURO2x2 Turquoise



Tip: the Espana

tile is available in 3" x 12" bullnose tile to give a rounded. finished appearance.



Aztec 6" x 6", Deco, 2" x 2" «

Tip: when installing AZtec tile on surfaces that meet at outside right angles, you can use a 3" x 12" bullnose tile to give a rounded, finished appearance.

A C 6" x 6": 4 pcs. = 1.0 sq. ft. nominal, 2" x 2": 1 sht. = 1.0 sq. ft








AZ608 Ash Nero




AZ8 Deco Ash Nero




AZ208 Ash Nero



AZ601 Peacock



AZ1 Deco Peacock



AZ201 Peacock AZ603 Barley



AZ3 Deco Barley




Barley





AZ6 Deco Cobalt



AZ206 Cobalt



Tip: when installing Avolon tile on surfaces that meet at outside right angles, you can use a 3" x 12" builnose tile to give a rounded, finished appearance. 6": 4 pes = 1.0 so ft. nominet, 2" x 2": 1 sht. = 1.0 so ft. 6" X 6". Deco, 2" X 2" AVOION



AVARUST KOAV01



AVARUST Deco KIAV01




AVARUST 2x2





AVABLUE Deco KIAV06



AVABLUE 2x2



AVATAN Deco KIAV07

AVATAN



AVATAN 2x2



KOAV08



AVAGREEN Deco KIAV08









Tiles shown in photo above are AVAGREEN AVAGREEN Deco KIAV08

Ferrara 6"x 6", Imola 4 per - 1.0 sq. R. norminal



Tiles shown in photo above are Ferrara FRP-BONE Bone and FRP-GOLD IMOLA Gold



FRP-BONE Imola Bone

FRP-GOLD Gold



FRP-GOLD Imola Gold

FRP-OCEAN Ocean

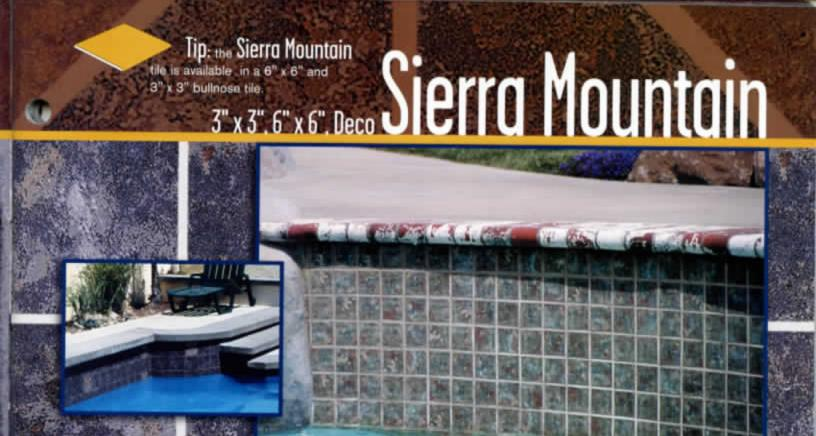


FRP-OCEAN Imola Ocean




FRP-STORM Imola Storm

Tip: when installing Ferroro tile on surfaces that meet at outside right angles, you can use a 3" x 12" bullnose tile to give a rounded, finished appearance.





SMS Azul



SMS3AZ Azul



SMS-AZDECO Azul Deco



SMS Cobalto




SMS3CO Cobalto



SMS-CODECO Cobalto Deco



SMS Giada



SMS3GI Giada



SMS-GGDECO Giada Deco



SMS Grafite



Grafite



SMS3GR





Portofino 6"x 6"


Tip: the Portofino tile is available in 3" x 12" bullnose tile to give a rounded, finished appearance.



Tile shown in photo above is Portolino PTF60 Noce

PTF40 Sabbia PTF60 Noce


ис така - 0.94 ма. п. воб. т. ин. - 1.1 ма. п. их. 1 ин. - 1.07 ма. п. 2"x 2", Border BOCCECO .



BGF238 Blue



Blue



BGF244/BX44 Lake Blue



Lake Blue



BGF260 Beige

Tiles shown in photos are Borrego BGF260 Beige and BG60 Beige



BG60 Beige



To see how any of our tiles look installed, dive into our web site: www.nptgonline.com Note: The shade of tiles or above may very within any given color - an intervent could what enhances their beauty. Youally check the actual shade before installation.

Moonbeam



HS / HST331 Olive Blue

HS / HST332 Ocean Blue HS / HST341 Pacific Blue

HS / HST344 Lake Blue

Tiles shown in photo above are Harmony HST344 Lake Blue with Star Mist STM991 Blueberry


Mini Koyn Note: TK stone size = 1 1" . 7 DK 1



TK40 Sandy Beige



Raised White



TK1344 Lake Blue






TK560 Royal Blue



TK105 Marbleized Royal Blue





TK255 Canbbean Blue



Olive Blue

TK262 Sky Blue



TK1341 Pacific Blue

Tiles shown in photo above are Mini Koyn TK105 Marbleized Royal Blue with Marine Field M350 Cobalt Blue



TK150 Cobalt

Note: Additional colors offered with limited stock. Please check your local showroom for availability.

Tranquility 3"x 3" Lott - Lott



Tile shown in photo above is Trangulity TO312 Brushed Sky Blue

TQ312 Brushed Sky Blue

TQ395 Brushed Blue/Marine

Tropical 6" x 6" 4005 - 1.0 50. 11.000



Tiles shown in photo above is Tropical TRF632 Electric Blue Field

TRF632 Electric Blue Field

TRF691 Teal Green Field



STF695

Caribbean Blue Field

Tiles shown in photo above are Stargazer ST95 Caribbean

Stargazer





ST95 Caribbean Blue Pattern (not sold separately - includes both patterns)



To see how any of our tiles look installed, dive into our web site: www.nptgonline.com Note: The shade of tiles or stone may vary within any given color – an interent quality that enhances their beauty. Visually check the actual shade before installation.

Silverstone Deco, 6" x 6"



Tile shown in photo above is Silverstone SVRRUST and SVRRUST-DECO



SVRBLUE Ocean



SVRBLUE-DECO Ocean



SVRRUST Rust



SVRRUST-DECO Rust

Tip: the

Silverstone tile is available in 3" x 12" bullnose tile to give

a rounded, finished appearance. Note: this tile has

an extreme inherent color variation.

A DES. = 1.0 AR. P. MONTHAN DECKING, 2"x2", 6"x6" Hindaya



Tile shown in photo above is HLMULTI Himalaya Multicolor



Tip: the Himalaya tile is available in 3" x 12" bullnose tile to give a rounded, finished appearance. Note: this tile has an extreme inherent color variation.

ZxZ and 5x5 available

HLMULTI Himalaya Multicolor 6"x6"



HLMULTI2x2 Himalaya Multicolor 2" x 2"

Tibet 2" x 2". 6" x 6", Deco 6" x 6"; 4 per = 1.0 sq. 0. nominal. 2" x 2": 1 sht = 1.0 sq. 0.



Tile shown in photo above is Tiber TBBLUE Blue and Tiber TBBLUE Blue Deco



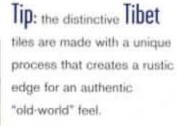
TB8LUE Blue



TBBLUE DECO Blue



TBBLUE2x2 Blue





TBMULTI Multicolor



TBMULTI DECO Multicolor



TBMULTI2x2 Multicolor Tip: when installing Tibet tile on surfaces that meet at an outside right angle edge, you can use a 3" x 12" bullnose tile to give a rounded, finished appearance. Note: this tile is subject to wide shade variations.

B" x 6" 4 DEX = 1.0 NO. T. NOMINAL 2" x 2" 1 SAL = 1.0 NO. T. 2" x 2", 6" x 6", Deco **Roku**



Tile shown in photo above is Raku RUOCEAN Ocean

Tip: when installing R0ku tile on surfaces that meet at an outside right angle edge, you can use a 3" x 12" bullnose tile to give a rounded, finished appearance. Note: this tile is subject to wide shade variations.



RUOCEAN2x2 Ocean



RUOCEAN DECO Ocean



RUOCEAN Ocean



RUCOBALT2x2 Cobalt



RUCOBALT DECO Cobalt



RUCOBALT Cobalt

Belgio 6" x 6", Deco 6" x 6" 4 pes. = 1.0 sq. ft. norminal



Tile shown in photo above is Bellagio BEL 6BLEND Beige and BEL DECO Beige



BEL-6BLEND Beige




BEL-DECO Beige

Tip: when installing Bellogio tile on surfaces that meet at an outside right angle edge, you can use a 3" x 12" bullnose tile to give a rounded, finished appearance. Note: this tile is subject to wide shade variations.

Tip: the sophisticated Bellagio

tile is a naturally beautiful stone surface that can be used for a refined impression - on waterlines, BBQs or other backyard amenities.

• <u>**P**</u> x 2", 1 sht = 10 sh, R, 8" x 8" 4 per = 10 sh, R, perminel</u> 2" x 2", 6" x 6", Deco **TUSCONY**



Tile shown in photo above is Tuncarry HVER (C70) Pietra Verde



HBLU (C30) Pietra Azul



HBLU22 Pietra Azul 2" x 2"



HVER (C70) Pietra Verde



HVER22 Pietra Verde 2" x 2"



HBLU DECO Pietra Azul



HVER DECO Pietra Verde

Tip: when installing Tuscony tile on surfaces that meet at an outside right angle edge, you can use a 3" x 12" bullnose tile to give a rounded, finished appearance. Note: this tile is subject to wide shade variations.

Discovery Field Discovery Field tiles are available in four types of trim. 3" x 3" t sht = 1.09 set





The shown in photo above is Discovery Field DSF75 Marine



Discovery & Accent

Mix & Match The Discovery Field, Discovery Accent and California Dolphin tiles are color

coordinated. They have been designed for what is known as "Mix & Match."







Blue

Cobalt Blue Tile shown in photo above is Discovery DS500 Cobalt Blue

Marine



Tiles shown in photo above are California Dolphin CD75 Marine with Discovery Field DSF91Teal Green






Midnight Blue

CD41 Smoke Blue





Hibiscus

Mix & Match

The Hibiscus and Morine Field tiles are color coordinated. They have been designed for what is known as "Mix & Motch."

MALAN STR



Teal



HI645 Navy

Tiles shown in photo above are Hibiscus HI645 Navy with Minine Field M397 Sapphire Blue



To see how any of our tiles look installed, dive into our web site: www.nptgonline.com None: The shade of blew or stone may vary within any given color - an inherent quality that enhances their beauty. Visually check the actual shade before installation.

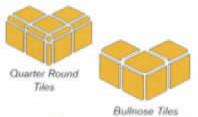
Mediterranean 3" x 3" 1000 - 1000



Tile shown in photo above is Mediterranean MDT130 Coral Black



MDT100 Tahoe Blue





MDT120 Lagoon Green





MDT130 Coral Black



MDT175 Calypso



MDT140 Sandy Beige



MDT180 Jade

Tip: when installing Mediterranean tiles on surfaces that meet at outside right angles, you can select from four types of trim to give you a rounded, finished appearance.

32





Tile shown in photo above is Seven Seas PA32 Mediteminean Blue

PA32 Mediterranean Blue





Pacific Blue



To see how any of our tiles look installed, dive into our web site: www.nptgonline.com Note: The shade of bies or stone may vary within any given color - an interest quality that enhances their beauty. Vacably check the actual shade before established.

India & Imola Decking, 6" x 6" 4 per a 1.0 per 17 p



Tile shown in photo above is India RX3043 Sakura



RX3043 Sakura



Sakura Imola



RX3044 Dolphur



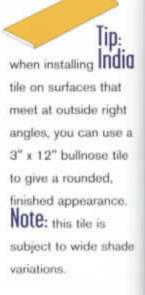
RX3044ID Dolphur Imola



RX3129 Peacock



RX3129ID Peacock Imola



Apres = 1.0 mp. ft. comment Decking, 6" x 6" Desert Rose



Tile and Stone shown in photo above are Desert Rose RX7506610 Sabbia Rossa and Ledger Stone STLSFRU Rust



RX7500310 Sabbia Dorata



RX7502610 Sabbia Nera



RX7504810 Sabbia Verde



RX7506610 Sabbia Rossa

Tip: when installing Desert Rose tile on surfaces that meet at outside right angles, you can use a 3" x 12" bullnose tile to give a rounded, finished appearance. Note: this tile is subject to wide shade variations.



Powerstone & mold decking, 6" x 6", Imola



life shown in photo above is Powerstone MC2330710 Newton Verde



MC2336610 Copernico



MC23366ID Copernico Imola



MC2330310 Galileo Beige



MC23303ID Galileo Beige Imola



MC2330710 Newton Verde



MC23307ID Newton Verde Imola



when installing Powerstone tile on surfaces that meet at an outside right angle edge, you can use a 3" x 12" bullnose tile to give a rounded, finished appearance.

per = 1.0 set 12 pecking, 6" x 6", Imola Shabui & Imola



Tile shown in photo above is Shabui Rich Autumn



RX747BLUE Pietra Blue



RX74748ID Indian Green Imola



Rich Autumn Imola



RX7474810 Indian Green



RX7477210 Rich Autumn

Tip: when installing Shabui tile on surfaces that meet at an outside right angle edge, you can use a 3" x 12" bullnose tile to give a rounded, finished appearance. Note: this tile is subject to wide shade variations.




Tile shown in photo above is Rockscapes RK352 Copper



Slate



RK138 Slate



RK348 Niagra

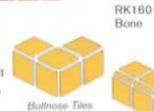




RK352 Copper



Copper





RK360

Bone

Quarter Round Tiles

Tip: when installing Rockscopes tiles on surfaces that meet at outside right angles, you can select from four types of trim to give you a rounded, finished appearance.


a sa. It. comminant 6" x 6" Carrera



Tile shown in photo above is CARBLUE Baltic Blue

Tip: when installing Correro tile on surfaces that meet at outside right angles,

you can use a 3" x 12" bullnose tile to give a rounded, finished appearance.





CARBLUE Baltic Blue (high gloss surface)

Tip: the exciting Carrera

tile combines a natural stone texture with a highgloss, smooth surface that captures reflections from the sun and water.




CARGREEN Imperial Green (high gloss surface)



Botanical 107 59





10

10


BUE22 Sky Blue




BUE37 Teal



BUE40 Navy Blue



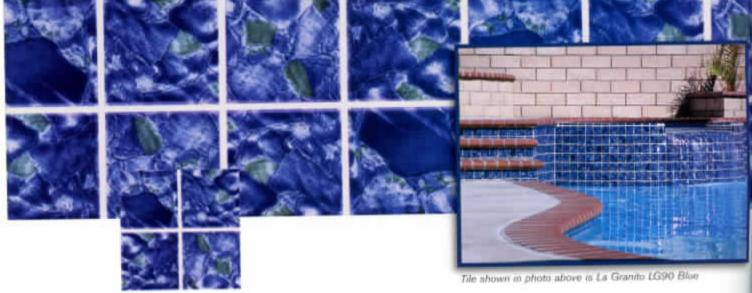
BUE44 Lake Blue






Tile shown in photo above is Akron Field KAK305 Royal Blue

La Granito 3" x 3" robot = 1.00



LG90 Blue



43

Dakota 3" x 3" DK: 1 SPL = 1.05 SQ. IT.

Tip: the Dokota tiles are available with surface bullnose and down angle trims to give you a rounded, finished appearance.



Tile shown in photo above is Dakota DK355 Wheat



Apres = 1.6 MR. R. normined 6"x 6", Deco



Tile shown in photo above is Yucatan YUBLU Ellue



YUARANCIO Arancio



YUBLU Blue



YUARANCIO Deco Arancio



YUBLU Deco Blue

Tip: the Yucatan

tile is available in 3" x 12" bullnose tile to give a rounded, finished appearance. Note: this tile is subject to wide shade variations.



New Dophin⁴ pcs. = 1.0 so ft. norminal 6" x 6"





M6831



M6845

M6846

Tiles shown in photo above are New Dolphin M6845. M6847, and M6831

M6847



M6847



Tiles shown in photo above are Star Mist STM991 Blueberry with Mini Koyn TK1344 Lake Sta

6"x6"Solids





K638/K63800 Slate



K675 Marine Mercedes Blue





K646 Navy Blue



Evergreen



Tiles shown in photo above are 6"x6" K646 Navy Blue and TK262 Sky Blue



K663 Mercedes Blue



Aqua





Matte Black



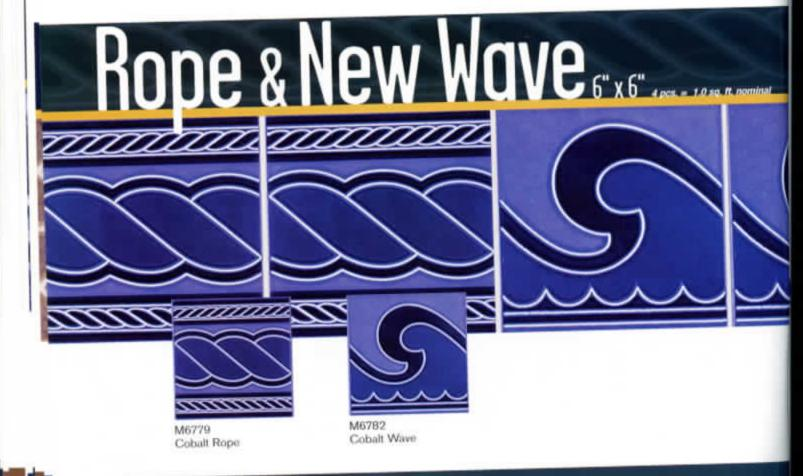
Light Blue



To see how any of our tiles look installed, dive into our web site: www.nptgonline.com Note: The shade of tiles or stone may vary within any given color - an inherent quality that enhances their beauty. Visually check the actual shade before installation.

47

New Tubbe 6" x 6" Image: Construction of the state of t





49

Catania 6" x 6" des # 10 sa

Tip: when installing Catonia tile on surfaces that meet at outside right angles, you can use a 3" x 12" bullnose tile to give a rounded, finished appearance.



CATBLUE



CATRUST Rust Tile abown in phon above is Catania CATTAN Sand

CATTAN Sand

INC38

Blue

ip: when installing InCO tiles on surfaces that meet at outside right angles, you can select from four types of trim to give you a rounded, finished appearance.

NCC 3" x 3" zmm.=

Bullnose Tiles to give you a

Tile shown in photo above is Inca Blue

> Note: this tile is subject to wide shade variation

INC33 Sage INC34 Earth

Bricks/Brick Coping



Brick and Tile shown in photo above are Sunset Red Brick Coping and Akron Field KAK305 Royal Blue




NPTG carries one of the largest selections of Brick Coping available anywhere. Please contact your local office for more information and a free color brochure!



P Boltoman

Brick Pavers #758 Pinner

#712 Paint



also available!

To see how any of our tiles look installed, dive into our web site: www.nptgonline.com Note: The shade of Ness or stone may very within any green color-an inherent quality that enhances their beauty. Visually check the actual shade b

Artistic Pavers Interlocking Paver and Coping System



Paver shown in photo above is Artistic Pavers Shellock Beach, above right is Corallock livery



Corallock Buff



Shellock lvory



Corallock lvory



Stonelock Sandstone



Shellock Beach



Stonelock Graystone



Shellock Buff



Tumblelock Noche

Tip: the refined Artistic Povers line is a beautiful way to add an organic, natural look to your landscape and decor. Perfect for poolside decking and coping. Artistic Pavers can also be used for architectural and decorative uses such as fountains, raised walls, benches, planters and other outdoor amenities. Note: this tile is subject to wide shade variations.

Pavers available in: 4x8, 12x12, 16x16, 24x24

NOTE: Some colors and sizes may be stocked regionally, check your local showroom for availabilit

Shellock Ivory

Shellock Beach

Corallock hony

Stonelock Sandstone

Tip: the versatile Artistic Povers series is created to be a complete and cohesive system to landscape your pool, spa, deck and other outdoor amenities. The pavers and coping can be merged together in an endless variety of patterns to create the perfect feel, look and tone you want for your decor.

Coping available in: 4x8, 4x12, 4x16, 12x12, 16x16, 12x24, 24x24

entiock But

Your design ideas are absolutely unlimited, only a few examples of Artistic Povers products and design patterns are shown. Please ask for a brochure, or ask your NPT representative for more information!

Also available in Retro Coping!

To see how any of our tiles look installed, dive into our web site: www.nptgonline.com In The state of tiles or atlane may vary within any plant color – an interest cushty that entances that because the beauty visually check the actual angle before methods.

53

Paver shown in photo above is Stonelock Sandstone, above left is Tumblelock Noche

Quartzite Coping & Decking

Tite shown in photo above is Quartzite Mesh Decking, Quartzite Coping and STXLVERDE Verde Brick Pattern, photo at right is Quartzite Mesh Decking

Tip: the exciting Quartzite Tile, Coping and Decking series

is a complete and coordinated pool and landscaping line. Select from 3 natural stone mosaic tiles to make a captivating splash on your pool's waterline, surrounded by a stone coping border, and finished off with a matching, mosaic decking stone.

4"x 12"& 12" x 12" Coping Wide shade and texture variations.

Mesh decking = approx. 6' sq. ft. per netted sheet Note: Natural stone products with wide color variation and some thickness variation. As with raw stone products, imperfections, cracking and fissures are a natural characteristic of this product. Wide shade and texture variation, please inspect actual stone before installation.

4"x12", 12"x12" Coping, Mosaic Tile, Interlocking Mesh-Mounted Decking



Tile shown in photo above is Quartzite Mesh Decking



STXLPINWHEEL Pinwheel Mosaic 1 sht = 1.0 sq. ft.



Rainbow Mosaic 1 sht = 1.0 sq. ft.



STXLVERDE Verde Brick Pattern † sht. = 1.0 sq. ft.

Interlocking Mesh-Mounted Decking 6.2 sq. ft. per netted sheet

Easily fits together for a random, natural look. Wide shade and texture variations.

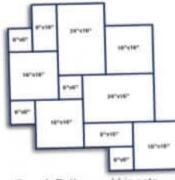
STXL004FIELD Quartz Random Field 1 panel = 6.2 sq. ft.

Gothicstone Traversine

Tile shown in photo above and at right is Gothic Stone Latte Mir Light



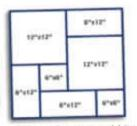
Latte Mix Light Tumbled Roman pattern only



French Pattern, sold in sets. French Pattern - 1 set = 12 pieces = 16 sq. ft.



Caramel Noce Mix Tumbled French pattern only



Roman Pattern, sold in sets. Roman Pattern - 1 set = 7 pieces = 4 sq. ft.



Peach Blend Tumbled Roman pattern only

Gothicstone line is available in a naturally softened, tumbled edge coping (all colors) for finishing your decking/pool area;

D: the

COPING (Tumbled Square Edge): 6x12, 12x12

Tip: Travertine that was formed over 50 million years ago, the **GothicStone** line is a sand-set paver (eliminates concrebase) that is non-reactive to salt due to its calcium carbonal composition – perfect for most abusive uses including vehicle surfaces, decking and pools. A natural insulator, it stays cool to the feet. Pavers and coping are both 3cm thick, frost resistant and extremely strong (5000psi). Note: this tile is subject to wide shade variations.

Laser Interlocking wall & surface stone Leager Stone

Dile and Stone shown in photo above are Desert Rose RX7506610 Sabbia Rossa and Ledger Stone STLSFRU Rust

Interlocking stone surface

& corners! Irregular stacked surface with wide color and thickness variation fits together easily for a naturally random appearance. A simple and sophisticated way to add a complete, coordinated look to your backyard entertainment environment!



STLSFBA Bark



STLSFCL Classic



STLSFSF Slate



STLSFRU Rust

To see how any of our tiles look installed, dive into our web site: www.nptgonline.com Note: The shade of ties or ative may vary within any given color – as wherent quality that enhances their beauty visually check the actual shade before installation

StoneScapes" Millimmes as



Regular Pebble and Mini Pebble available





Mauve

Midnight Blue

Salt & Pepper

Tahoe Blue

Give your pool or spa the naturally beautiful look of a pebble-bottomed stream with StoneScopes¹⁴. An inviting selection of colors and textures gives you the opportunity to express your unique style. StoneScapesTH combines artistry with durability, comfort and safety to create a perfect finish for new pools and spas or refinishing existing pools, BBQ Islands

> or other outdoor amenities.









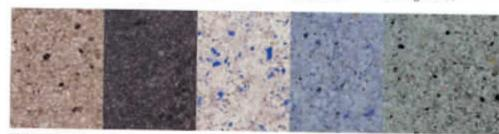


A premium blend of crushed quartz, white cement and color tints, QuartzScapes merges beauty and strength for an incomparable finish that will last. One of the world's strongest minerals, our quartz crystals are bonded with a ceramic color coating for reliable beauty that will last for years.

Blue

French Grey Ivory Marlin Blue

Midnight Blue



Mohave Beige Onyx Super Blue

Tahoe Blue

Verde

Finish shown in photo above is QuartzScapes Super Blue



Water Features



NPT – your source for environment design & building products!

decking, BBQs and pool finishes, along with

all the accessories and design elements you need to finish off your dream design! From sheer descents and water features, to hand holds, ponds, lighting and tools, NPT can supply whatever

NPT offers the largest selection of tile, stone,









Accessories DIVING FT123126^M

Depth Markers: NPT carries

a complete line of markers for commercial and residential use. If you have a specific need, feel free to ask any NPT representative.

Custom Printed Tile:

A

NPT has the unique ability to transfer art, graphics, logos or any other designs imaginable to tile. Ask for more information!

Hand holds, gutter caps:

All the finishing touches for your pool-design and building needs.




Tools and contractor accessories:

NPT is committed to making life easier for the contractor. From a complete line up of tools and building supplies, on-site training and special events, to in-depth product stock for timely pick up and delivery, you can count on NPT to be there with what you need.

Custom Mosaics of the largest selections of HUSUIL available anywhere, you are sure to find just the right accent for your pool or spa. Only a few samples are shown here, for more information, please ask for a brochure! Note: Mosaics sold piece by piece. Mosaics pictured are not to scale.

With one of the largest selections of Mosaics





To see how any of our tiles look installed, dive into our web site: www.nptgonline.com Note: The shade of tiles or atom may vary within any given color - an inherent quality that enhances their beauty. Visually check the actual shade before installation

Piece by Piece Mosaics

With one of the largest selections of **MOSOICS** available anywhere, you are sure to find just the right accent for your pool or spa. Only a few samples are shown here, for more information, please ask for a brochure! Note: Mosaics sold piece by piece. Mosaics pictured are not to scale.

XX



To see how any of our tiles look installed, dive into our web site: www.nptgonline.com Note: The shade of lifes or stone may vary within any given color – an interest quality that enhances their beauty. Visually check the actual shade before installation.

Modular BBQ Islands

Big pt BBQ ISLANDS

Design your perfect BBQ Island! Add a beautiful,

custom BBO Island to your backyard, and you've created a remarkable environment to enjoy with friends and family. The modular layout, available configurations and wide variety of finishes and trims allow you to design your perfect custom island. High quality, affordable pricing and immediate availability make NPT BBO Islands a simply perfect choice.

Tile shown in photo above is Shabui RX747BLUE Pietra Blue Tile and Stone shown in photo at loft are Desert Rose RX7506610 Sabbia Rossia and Ledger Stone STLSFRU Rust, in photo at right are Durango Stone Dorado and Ledger Stone STLSFBA Bark

Available Models Ask for a BBQ brochure for available finishes and trims!





Double Storage Drawers



Accessories and options! Add a

stereo with pop-up speakers, Kegerator or upgrade your grill to a larger size with our wide variety of available options! NPT BBQ Islands are built with only the highest quality parts, and built to last. Ask for a BBQ brochure, or visit our website at www.nptgonline.com.



To see how any of our tiles look installed, dive into our web site: www.nptgonline.com





California

2840 Miraloma Avenue Anaheim, CA 92806 ph: (714) 630-2216 fx: (714) 630-0758

36655 Sunair Plaza Dr. Cathedral City, CA 92234 ph: (760) 324-7944 fx: (760) 324-4417

1166 Fesler Street, Suite C El Cajon, CA, 92020 ph: (619) 449-2545 fs: (619) 449-2770

5640 La Ribera, Unit II Livermore, CA 94550 ph: (925) 294-8727 fc: (925) 294-8733

201 Harris Avenue, Unit 10 Sacramento, CA 95838 ph: (916) 564-7323 fx: (916) 564-7351





150 National Place, Suite 150 Longwood, FL 32750 ph: (407) 834-4494 • (800) 575-1577 (toll free) fx: (407) 834-8808 • (800) 466-5229 (toll free)

6026 Lee Ann Lane Naples, FL 34109 ph: (239) 593-6521 • (877) 224-0646 (tall free) fx: (239) 593-6575 • (877) 224-7524 (toll free)

1631 South Dixie Highway Pompano Beach, FL 33060 ph: (954) 943-6190 • (800) 943-2930 (toll free) fx: (954) 943-6324 • (800) 943-2931 (toll free)

1289 Porter Road, Building #1 Saratota, FL 34240 ph: (941) 342-1393 • (800) 707-0843 (toll free) fx: (941) 342-0833 • (800) 707-0833 (toll free)

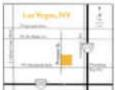
Southeast

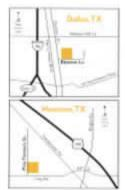
6485 Crescent Drive, Suite II Norcross, GA 30071 ph: (770) 368-8440 • (800) 466-8453 (toll free) fx: (770) 368-0359 . (800) 466-5332 (toll free)

Arizona 2440 West University Tempe, AZ 85281 ŝ ph: (480) 968-9929 fx: (480) 968-9926 3782 East 43rd Place Tucson, AZ 85713 ph: (520) 745-2949









5270 South Procyan Street Las Vegas, NV 89118 ph: (702) 739-6000 fx: (702) 739-6082

Texas

2819 Blystone Lane Dallas, TX 75220 ph: (214) 366-4009 fx: (214) 366-4022

4300 Pine Timbers, #116 Houston, TX 77041 ph; (713) 460-8794 fx: (713) 460-0598



Northeast

203 Progress Drive Montgomeryville, PA 18936 ph: (215) 661-2950 • (877) 816-8453 (toll free) fx: (215) 661-2906 + (877) 890-7665 (toll free)

